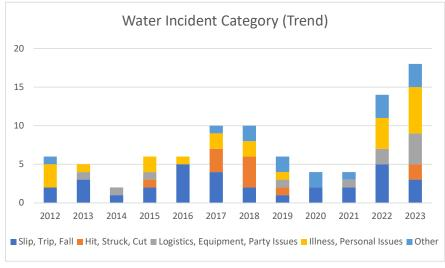
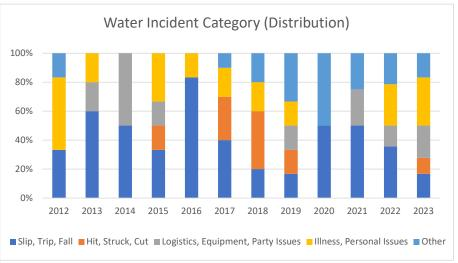
114101 1110140110 27 04108017 (1147411118), 14141 04111118	Water Incidents by Category	(Kayaking, Packrafting,	and Sailing)
--	-----------------------------	-------------------------	--------------

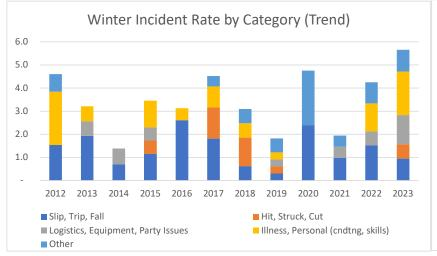
Through 4Q 2023

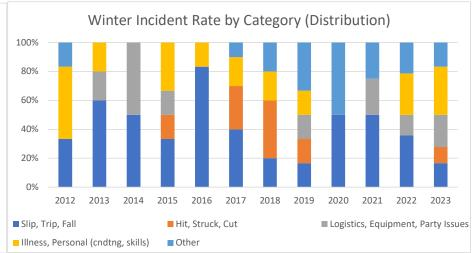
	2012	2013	2014	2015	2016	2017	2018	2019	2020	2021	2022	2023
Slip, Trip, Fall	2	3	1	2	5	4	2	1	2	2	5	3
Hit, Struck, Cut	0	0	0	1	0	3	4	1	0	0	0	2
Logistics, Equipment, Party Issues	0	1	1	1	0	0	0	1	0	1	2	4
Illness, Personal Issues	3	1	0	2	1	2	2	1	0	0	4	6
Other	1	0	0	0	0	1	2	2	2	1	3	3
Total	6	5	2	6	6	10	10	6	4	4	14	18
Slip, Trip, Fall %	33%	60%	50%	33%	83%	40%	20%	17%	50%	50%	36%	17%
Hit, Struck, Cut %	0%	0%	0%	17%	0%	30%	40%	17%	0%	0%	0%	11%
Logistics, Eqpmt, Party Issues %	0%	20%	50%	17%	0%	0%	0%	17%	0%	25%	14%	22%
Illness, Personal Issues %	50%	20%	0%	33%	17%	20%	20%	17%	0%	0%	29%	33%





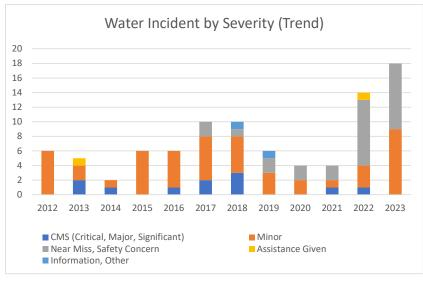
	2012	2013	2014	2015	2016	2017	2018	2019	2020	2021	2022	2023
Slip, Trip, Fall	1.5	1.9	0.7	1.2	2.6	1.8	0.6	0.3	2.4	1.0	1.5	0.9
Hit, Struck, Cut	-	-	-	0.6	-	1.4	1.2	0.3	-	-	-	0.6
Logistics, Equipment, Party Issues	-	0.6	0.7	0.6	-	-	-	0.3	-	0.5	0.6	1.3
Illness, Personal (cndtng, skills)	2.3	0.6	-	1.2	0.5	0.9	0.6	0.3	-	-	1.2	1.9
Other	0.8	-	-	-	-	0.5	0.6	0.6	2.4	0.5	0.9	0.9
Total	4.6	3.2	1.4	3.5	3.1	4.5	3.1	1.8	4.8	1.9	4.2	5.7
Slip, Trip, Fall	33%	60%	50%	33%	83%	40%	20%	17%	50%	50%	36%	17%
Hit, Struck, Cut	0%	0%	0%	17%	0%	30%	40%	17%	0%	0%	0%	11%
Logistics, Equipment, Party Issues	0%	20%	50%	17%	0%	0%	0%	17%	0%	25%	14%	22%
Illness, Personal (cndtng, skills)	50%	20%	0%	33%	17%	20%	20%	17%	0%	0%	29%	33%
Other	17%	0%	0%	0%	0%	10%	20%	33%	50%	25%	21%	17%

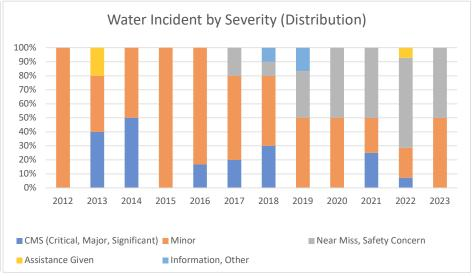




Through	4Q 2023	
---------	---------	--

	2012	2013	2014	2015	2016	2017	2018	2019	2020	2021	2022	2023
CMS (Critical, Major, Significant)	0	2	1	0	1	2	3	0	0	1	1	0
Minor	6	2	1	6	5	6	5	3	2	1	3	9
Near Miss, Safety Concern	0	0	0	0	0	2	1	2	2	2	9	9
Assistance Given	0	1	0	0	0	0	0	0	0	0	1	0
Information, Other	0	0	0	0	0	0	1	1	0	0	0	0
Total	6	5	2	6	6	10	10	6	4	4	14	18
CMS %	0%	40%	50%	0%	17%	20%	30%	0%	0%	25%	7%	0%
Minor %	100%	40%	50%	100%	83%	60%	50%	50%	50%	25%	21%	50%
Near Miss, Safety Concern %	0%	0%	0%	0%	0%	20%	10%	33%	50%	50%	64%	50%
Assistance Given %	0%	20%	0%	0%	0%	0%	0%	0%	0%	0%	7%	0%
Information, Other %	0%	0%	0%	0%	0%	0%	10%	17%	0%	0%	0%	0%





Water Incident Rates by Severity (Kayaking, Packrafting, and Sailing)

Through 4Q 2023

	2012	2013	2014	2015	2016	2017	2018	2019	2020	2021	2022	2023
CMS (Critical, Major, Significant)	-	1.3	0.7	-	0.5	0.9	0.9	-	-	0.5	0.3	-
Minor	4.6	1.3	0.7	3.5	2.6	2.7	1.5	0.9	2.4	0.5	0.9	2.8
Near Miss, Safe Concern	-	-	-	-	-	0.9	0.3	0.6	2.4	1.0	2.7	2.8
Assistance Given	-	0.6	-	-	-	-	-	-	-	-	0.3	-
Information, Other	-	-	-	-	-	-	0.3	0.3	-	-	-	-
Total	4.6	3.2	1.4	3.5	3.1	4.5	3.1	1.8	4.8	1.9	4.2	5.7
CMS (Critical, Major, Significant)	0%	40%	50%	0%	17%	20%	30%	0%	0%	25%	7%	0%
Minor	100%	40%	50%	100%	83%	60%	50%	50%	50%	25%	21%	50%
Near Miss, Safe Concern	0%	0%	0%	0%	0%	20%	10%	33%	50%	50%	64%	50%
Assistance Given	0%	20%	0%	0%	0%	0%	0%	0%	0%	0%	7%	0%
Information, Other	0%	0%	0%	0%	0%	0%	10%	17%	0%	0%	0%	0%

